

NOVODAMP® NCP 100



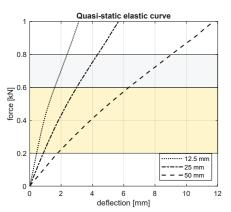


NOVODAMP[®] NCP 100 is the standardized elastomeric bearing series of noise-control pads, especially designed to control noise and vibration problems in projects with required support frequencies between **8 Hz and 30 Hz**. The NOVODAMP[®] NCP 100 series contains different pad types, dimensioned 100 x 100 mm, with a static load range from **0.4 kN to 8.4 kN** each. They are available in three thicknesses of **12.5, 25 and 50 mm**.

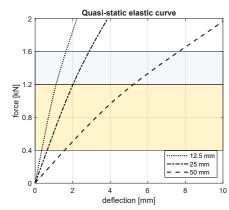


In the following diagrams, detailed load deflection and load natural frequency curves are shown for each type of NOVODAMP® NCP 100. The static load range is shown by the lower yellow area. Within it, the pad can be used with a static permanent load. The dynamic reserve is shown by the upper grey range and means the load reserve for additional dynamic loads.

NOVODAMP[®] NCP 100 M010 /12.5 /25.0 /50.0



NOVODAMP[®] NCP 100 M018 /12.5 /25.0 /50.0



How to chose the correct pad?

Step 1

The natural frequencies are determined by the pad thickness:

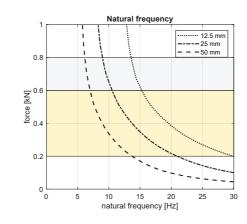
Natural frequency [Hz]	Thickness [mm]
8 – 13	50
13 – 18	25
18 – 30	12.5

Step 2

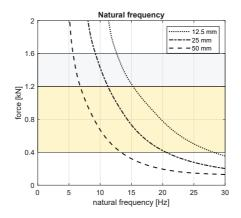
The material type is selected by the bearing load:

Static load range [kN]	Material type
0.2 — 0.6	M010
0.4 - 1.2	M018
0.8 — 2.4	M035
1.2 — 3.6	M060
1.8 — 5.4	M100
2.8 — 8.4	M150

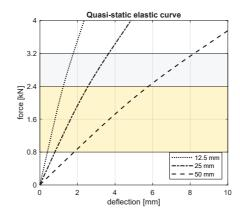
Dynamic reserve 0.8 kN Peak loads* 1.5 kN



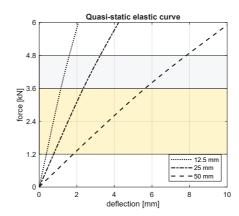
Dynamic reserve max. 1.6 kN Peak loads* max. 3.0 kN



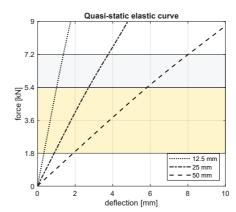
NOVODAMP® NCP 100 M035 /12.5 /25.0 /50.0



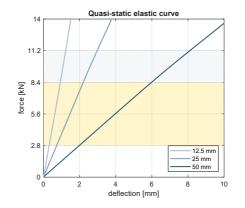
NOVODAMP® NCP 100 M060 /12.5 /25.0 /50.0



NOVODAMP[®] NCP 100 M100 /12.5 /25.0 /50.0

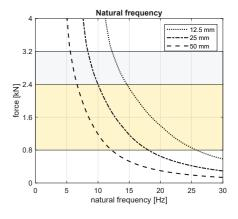


NOVODAMP® NCP 100 M150 /12.5 /25.0 /50.0

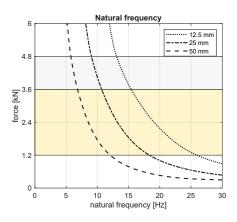


*Peak load: Maximum limit for short term, infrequent loads without material damage.

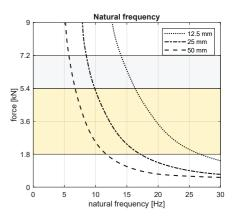
Dynamic reserve max. 3.0 kN Peak loads* max. 6.0 kN



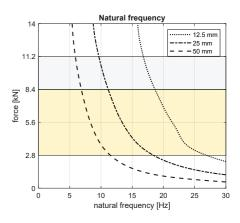
Dynamic reserve max. 4.8 kN Peak loads* max. 9.0 kN



Dynamic reserve max. 7.2 kN Peak loads* max.15.0 kN



Dynamic reserve max. 11.2 kN Peak loads* max. 20.0 kN







GERB Schwingungsisolierungen GmbH & Co. KG

Roedernallee 174 – 176 13407 Berlin, Germany

+49 201 26604-0

+49 30 4191-0 info@gerb.com GERB.COM

Ruhrallee 311 45136 Essen, Germany info@gerb.com

[©]GERB Schwingungsisolierungen GmbH & Co. KG | All rights reserved. Certified to: ISO 9001 ISO 14001 DIN EN 1090 BS OHSAS 18001

VIBRATIONS CAN BE CONTROLLED - WHEREVER THEY OCCUR



Interested in detailed information or individual consulting service?

Please contact us!

DPEN TYPE JERB

 \mathbb{N}